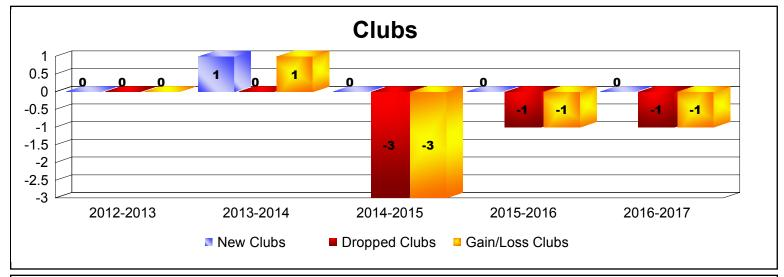
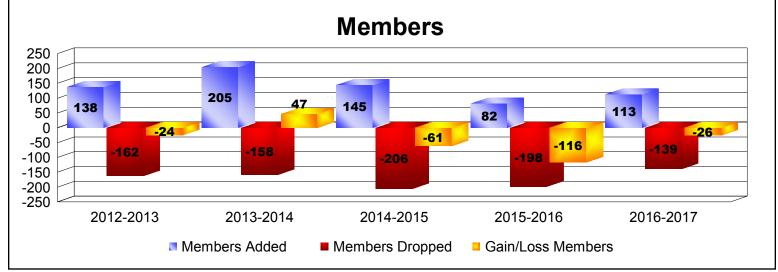
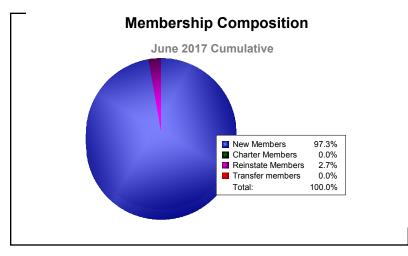
District LD 2

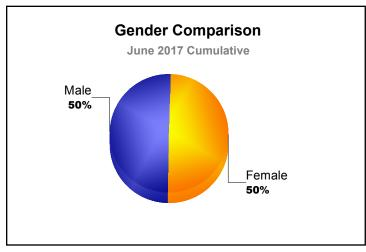
As of June 2017 Cumulative

Year	New Clubs	Dropped Clubs	Gain/ Loss Clubs	New Members	Charter Members	Reinstate Members	Transfer Members	Total Member Added	Total Members Dropped	Gain/ Loss Members
2012-2013	0	0	0	128	0	6	4	138	-162	-24
2013-2014	1	0	1	165	25	14	1	205	-158	47
2014-2015	0	-3	-3	138	2	3	2	145	-206	-61
2015-2016	0	-1	-1	78	0	2	2	82	-198	-116
2016-2017	0	-1	-1	110	0	3	0	113	-139	-26
Average	0	-1	-1	124	5	6	2	137	-173	-36









MBR0065 Page 1 of 1 7/21/2017 12:49:10PM